Complaints Against GPL

	2007		2008		2009		2010		2011	
Complaint Category	Rec'd	Active								
Allegation of Tampering	51	1	60	5	27	14	23	15	5	4
Application for Service	20		30	2	13	3	15	5	2	1
Billing Query	195	2	234	32	162	49	122	82	19	19
Change of Tenancy	12		30	4	21		16	8	3	1
Claim for Compensation	5		6		7	2	4	2		
Capital Contribution			1		1		1	1		
Disconnection	38		34		45	6	19	6		
Tariff Issue	2		14	6	12	3	10	5	1	1
Technical Issue	23		33	1	44	11	21	9	1	1
TOTAL	346	3	442	50	332	88	231	133	31	27

**Complaints Against GWI** 

	2007		2008		2009		2010		2011	
	2007		2008		2009		2010		2011	
Complaint Category	Rec'd	Active								
Application for Service	1		6		3		1		1	1
Billing Query	37		89	4	130	10	48	15	6	5
Change of Tenancy							1	1	1	1
Compensation							1			
Disconnection	10		15	1	16	1	13	2	3	1
Tariff Issue			1		10		2			
Technical Issue	20		27		25		26	2		
Misc	4		5		8		3			
TOTAL	72		143	5	192	11	95	20	11	8

Complaints Against GTT

	2007		2008		2009		2010		2011	
Complaint Category	Rec'd	Active								
Application for Service	19		18		15		9	4	1	
Billing Query	13		10		9		4	2		
Disconnection	2				3		1			
Tariff Issue			1							
Technical Issue	20		46		35		28		7	3
Transfer of Service	6		5		4		1		1	
Misc	8		5		8		4			
TOTAL	68		85		74		47	6	9	3

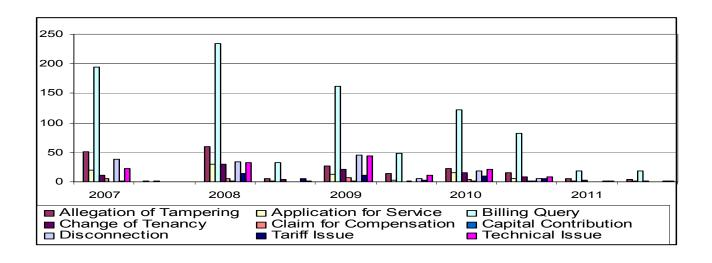
**Complaints against Digicel** 

	2007		2008		2009		2010		2011	
Complaint Category	Rec'd	Active								
Billing Query	5		1		1					
Technical Issue	1		2							
Misc					1					
TOTAL	6		3		2					

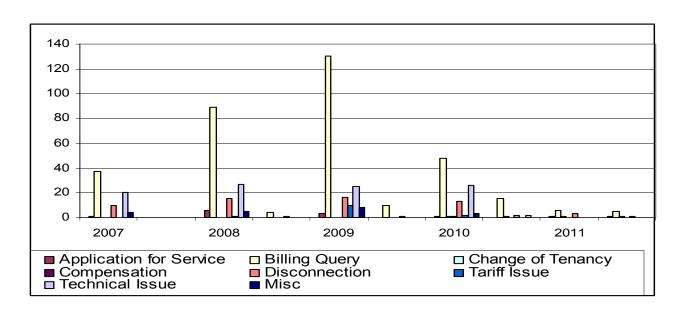
### **Total Complaints Received**

	2007		2008		2009		2010		2011	
	rec'd	active								
GPL	346	3	442	50	332	88	231	133	31	27
GWI	72		143	5	192	11	95	20	11	8
GTT	68		85		74		47	6	9	3
DIGICEL	6		3		2					
TOTAL	492	3	673	55	600	99	373	159	51	38

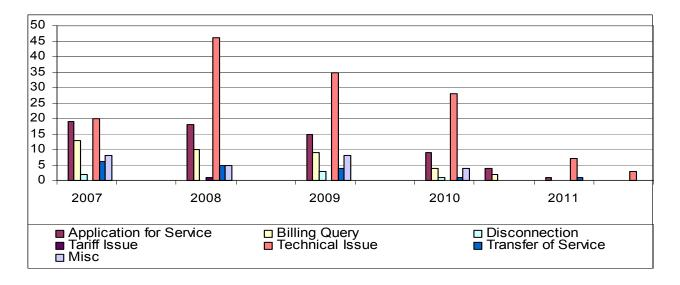
## **Complaints Against GPL**



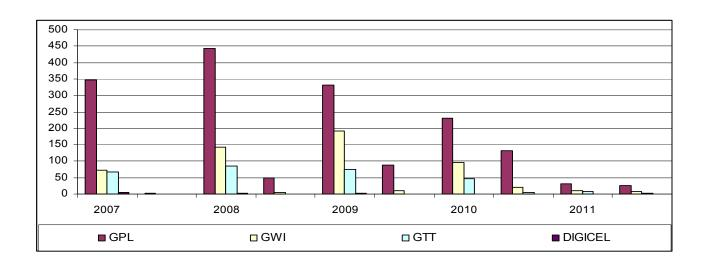
## **Complaints Against GWI**



## **Complaints Against GTT**



# **Total Complaints Received**



# Credits received for the period 2004 to 2010

Year	GPL	GWI	GT&T	DIGICEL Total
2004	\$3,239,715.00	\$6,178.00	\$1,948.00	\$3,247,841.00
2005	\$7,025,912.00	\$23,360.00	\$762.74	\$7,050,034.74
2006	\$7,498,819.00	\$160,024.00	\$16,536.78	\$7,675,379.78
2007	\$9,257,845.96	\$96,253.00	\$29,921.79	\$9,384,020.75
2008	\$16,623,500.00	\$2,511,037.00	\$106,198.37	\$19,240,735.37
2009	\$2,756,040.00	\$2,239,359.00	\$1,392.00	\$4,996,791.00
2010	\$7,408,670.84	\$1,059,450.00	\$13,068.00	\$8,481,188.84
2011	00	00	00	00
Total	\$53,810,502.80	\$6,095,661.00	\$169,827.68	\$60,075,991.48